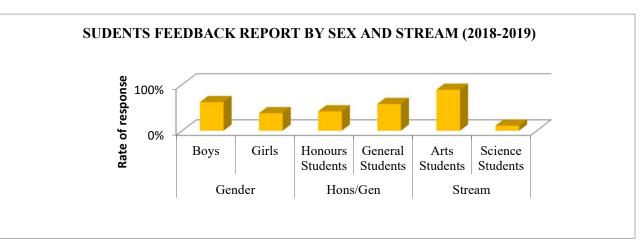
Student Feedback Report 2018-19

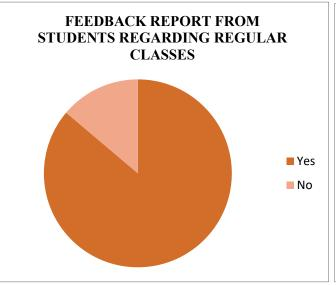
Student Feedback Report 2018-19			
	No. of Students		
Param.	submitting		
	feedback	1137	
Gender	No. of boys	700	62%
Gender	No. of girls	437	38%
Hons/Gen	Honours Students	480	42%
nons/den	General Students	657	58%
Ctroam	Arts Students	1017	89%
Stream	Science Students	120	11%

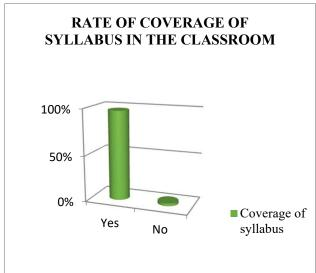


Question wise feedback report

Are the classes for Honours and General		
regular?		
Yes	980	86%
No	157	14%

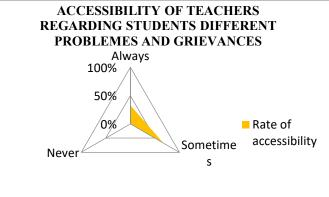
Was the syllabus completely covered in the		
classroom?		
Yes	1100	97%
No	37	3%

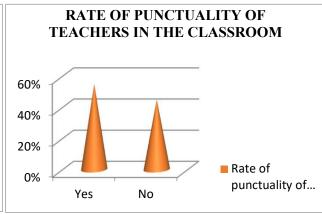




Do you find the teachers easily accessible for		
expressing various problems and grievances?		
Always	670	59%
Sometimes	395	35%
Never	72	6%

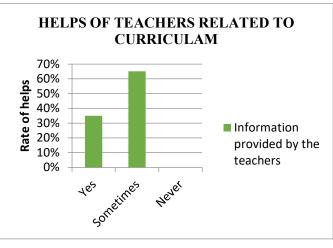
Are the teachers punctual in attending the class?		
Yes	631	55%
No	506	45%

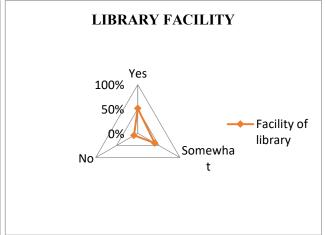




Do the teachers provide you with the materials, notes, books etc. related to the curriculum?		
Yes	401	35%
Sometimes	736	65%
Never	0	0%

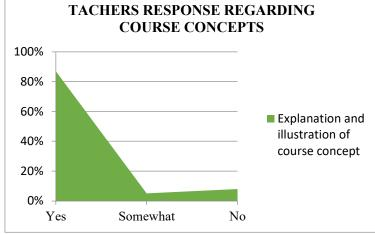
Is the library equipped with enough and quality books for your perusal?		
Yes	581	51%
Somewhat	451	40%
No	105	9%

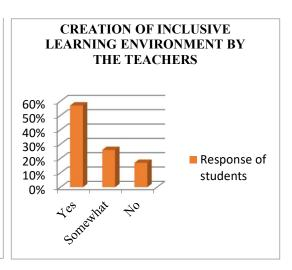




Did the teacher effectively explain and illustrate course concepts?		
Yes	990	87%
Somewhat	60	5%
No	87	8%

Did the teacher create a welcoming and inclusive learning environment?		
Yes	652	57%
Somewhat	300	26%
No	185	17%

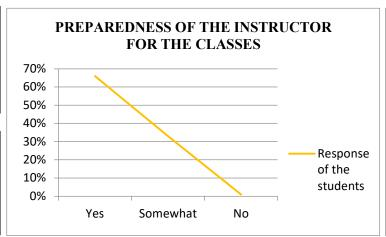


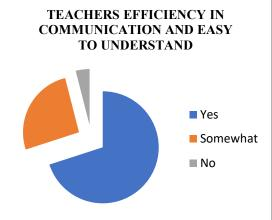


Are the instructors well prepared for the		
classes?		
Yes	752	66%
Somewhat	370	33%
No	15	1%

Are the teachers efficient in communication and		
easy to understand?		
Yes	801	70%
Somewhat	301	26%
No	25	4%

What help do the teachers provide in building your confidence and personality?		
High Help	681	60%
Somewhat Help	157	14%
No Help	299	26%





Did the instructional materials increase your		
knowledge and skills in the subject matter?		
Yes	401	35%
Somewhat	736	65%
No	0	0%

